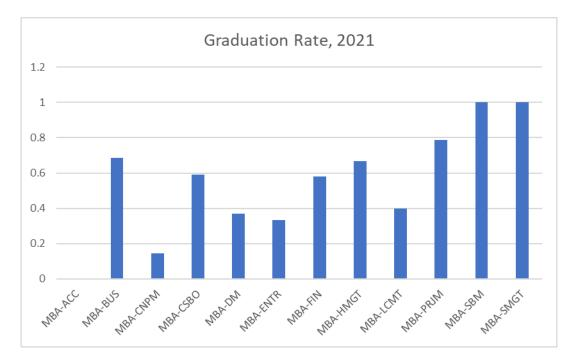
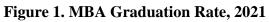


Students' Achievement Report, 2021

Graduates by Program	Goal 2021 = greater than 60%	Results 2021	Results 2021, %
MBA general - MBA-BUS	211	145	69%
MBA (Accounting concentration) - MBA -ACC	6	0	0%
MBA (Church Not For profit Mgmt concentration) - MBA-CNPM	7	1	14%
MBA (Chief School Business Official concentration) - MBA-CSBO	22	13	59%
MBA (Digital Marketing concentration) - MBA-DM	38	14	37%
MBA (Entrepreneurship concentration) - MBA-ENTR	3	1	33%
MBA (Finance concentration) - MBA-FIN	31	18	58%
MBA (Health-Care Management concentration) - MBA-HMGT	3	2	67%
MBA (Leadership & Change Management concentration) - MBA-LCMT	5	2	40%
MBA (Project management concentration) - MBA-PMGT	14	11	79%
MBA (School-Business Management concentration) - MBA-SBM	3	3	100%
MBA (Sport Management concentration) - MBA-SMGT	2	2	100%
Total	345	212	61%

Table 1. Graduates by Program





Retention by Program	Goal 2021 =	Results 2021	Results 2021, %
	greater than		
	60%		
MBA general - MBA-BUS	211	106	50%
MBA (Accounting concentration) - MBA -ACC	6	0	0%
MBA (Church Not For profit Mgmt concentration) - MBA-CNPM	7	1	14%
MBA (Chief School Business Official concentration) - MBA-CSBO	22	11	50%
MBA (Digital Marketing concentration) - MBA-DM	38	13	34%
MBA (Entrepreneurship concentration) - MBA-ENTR	3	1	33%
MBA (Finance concentration) - MBA-FIN	31	15	48%
MBA (Health-Care Management concentration) - MBA-HMGT	3	1	33%
MBA (Leadership & Change Management concentration) - MBA-LCMT	5	0	0%
MBA (Project management concentration) - MBA-PMGT	14	1	7%
MBA (School-Business Management concentration) - MBA-SBM	3	3	100%
MBA (Sport Management concentration) - MBA-SMGT	2	2	100%
Total	345	154	45%

Table 2. Students' Retention by Program, 2021

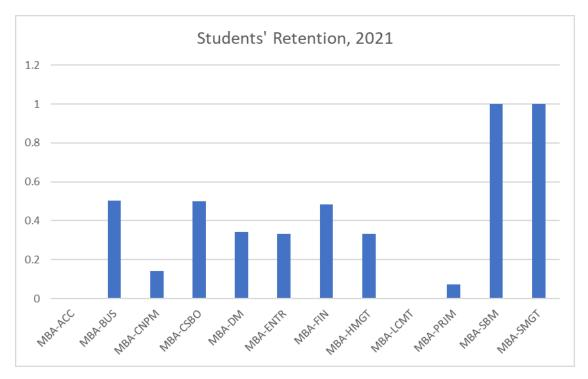


Figure 2. MBA Retention Rate, 2021